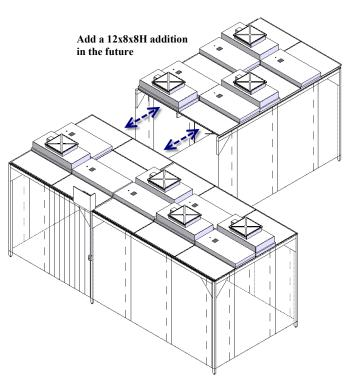
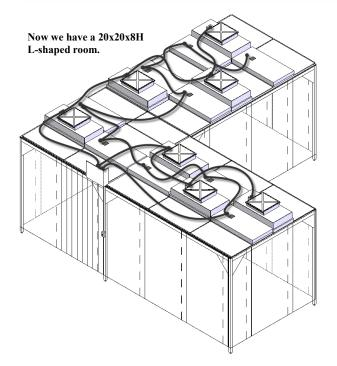


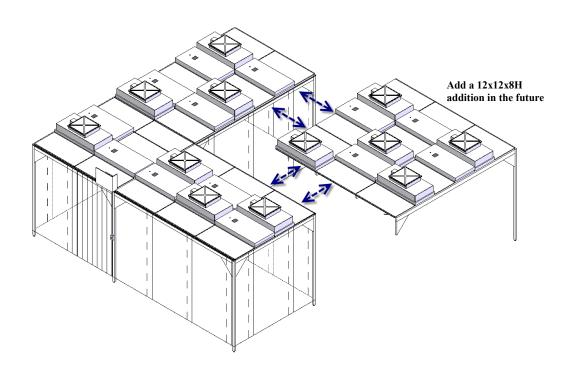
Note that we were able to use the curtains from one wall of the original 8x8x8H room on the end of the new addition. Also we were able to add the filters and lights to the existing Prefab Wiring Kit.



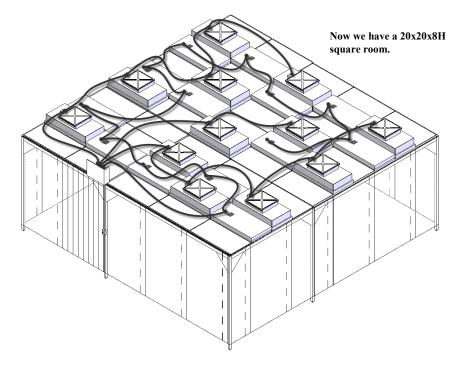




Once again we were able to use the curtains from one wall of the original 8x8x8H room on the end of the new addition. Also we were able to add the filters and lights to the existing Prefab Wiring Kit.







Once again we were able to use curtains from the existing room additions on the ends of the new addition. Also we were able to add the filters and lights to the existing Prefab Wiring Kit. The NCI SWCR can expand as you do.